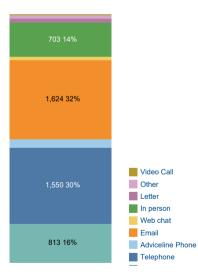
Aldershot Constituency Q2 2024-25 - Key Stats

Summary

Clients	1,110
Quick client contacts	458
Issues	4,949
Activities	5,095
Cases	939

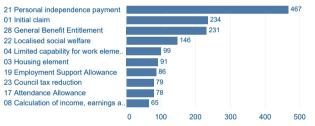
Outcomes	
Income gain	£966,696
Re-imbursements, services, loans	£3,695
Debts written off	£128,392
Repayments rescheduled	£2,160
Other	£65,244

Channel

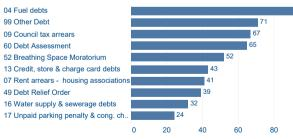


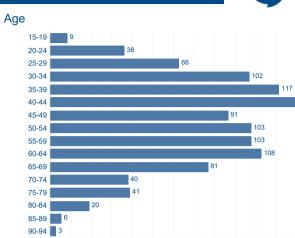
	Issues	Clients
Benefits & tax credits	1,367	455
Benefits Universal Credit	743	221
Charitable Support & Food Ban	183	123
Consumer goods & services	149	84
Debt	683	202
Education	20	16
Employment	128	55
Financial services & capability	144	86
GVA & Hate Crime	28	16
Health & community care	39	25
Housing	415	174
Immigration & asylum	56	33
Legal	85	50
Other	20	20
Relationships & family	163	85
Tax	16	11
Travel & transport	45	34
Utilities & communications	665	152
Grand Total	4,949	

Top benefit issues



Top debt issues





01/07/2024 30/09/2024

Gender

59%		41%		
Female Prefer different t Male Disability / Long-term health				
46%	10%	44%		
Long-Term Health Condition Not disabled/no health problems Disabled				
The set of the set				

0% 1% 2% 3% 4% 5% 6% 7% 8% 9% 10% 11% 12% 13%

Ethnicity

100



citizens advice