Ward Dashboard

St. John's

32

128

| Clients | |
|------------|--|
| Issues all | |

| Debt | 27 |
|---------------------------------|----|
| Benefits & tax credits | 25 |
| Utilities & communications | 17 |
| Benefits Universal Credit | 16 |
| Financial services & capability | 15 |

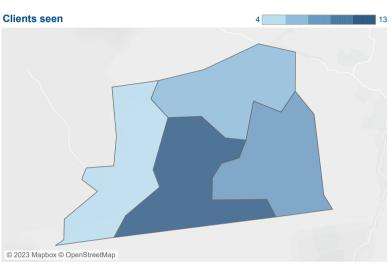
Top 5 benefit issues

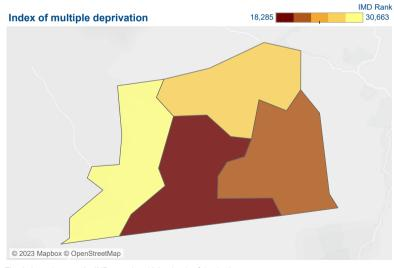
| 21 Personal independence payment | 11 |
|--|----|
| 28 General Benefit Entitlement | 8 |
| 01 Initial claim | 4 |
| 05 Child elements | 3 |
| 08 Calculation of income, earnings and capital | 3 |
| 17 Attendance Allowance | 3 |

Top 5 debt issues

| 04 Fuel debts | 6 |
|--|---|
| 16 Water supply & sewerage debts | 3 |
| 25 Arrears of income tax, SEISS, CJRS, VAT or NI | 3 |
| 60 Debt Assessment | 3 |
| 09 Council tax arrears | 2 |
| 14 Unsecured personal loan debts | 2 |
| 99 Other Debt | 2 |

Homelessness





The darker colours on the IMD map show higher levels of deprivation

Gender



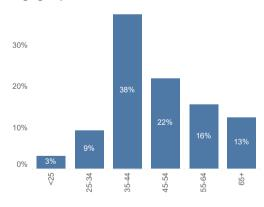
Ethnicity

| 15% BAME | 85% White | |
|-------------|--------------|--|
|-------------|--------------|--|

Disabled or Long term health

| DIS/LTH N |
|-----------|
|-----------|

Age group



citizens advice