Ward Dashboard

Cherrywood

89

219

2

In this Ward we helped		
Clients		
Issues all		

Top Issues

Benefits & tax credits	77
Utilities & communications	38
Housing	21
Benefits Universal Credit	18
Debt	16

Top 5 benefit issues

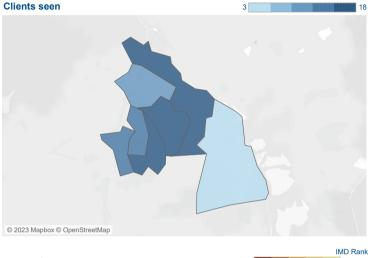
21 Personal independence payment	34
17 Attendance Allowance	10
08 Calculation of income, earnings and capital	7
19 Employment Support Allowance	6
01 Initial claim	5
03 Pension Credit	5
23 Council tax reduction	5
28 General Benefit Entitlement	5

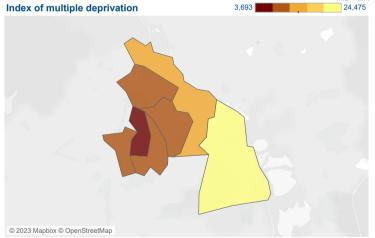
Top 5 debt issues

26 Overpayment of universal credit	4
04 Fuel debts	3
49 Debt Relief Order	3
52 Breathing Space Moratorium	3
30 Mobile phone debt	2

Homelessness

03 Threatened homelessness	
----------------------------	--






The darker colours on the IMD map show higher levels of deprivation

Gender



Ethnicity



Disabled or Long term health

53%	47%
DIS/LTH	Not

Age group

