Ward Dashboard

Cherrywood

79

224

5

5

4

3 2

In this Ward we helped	
Clients	
Issues all	

Top Issues

Benefits & tax credits	68
Debt	27
Employment	19
Utilities & communications	18
Benefits Universal Credit	17

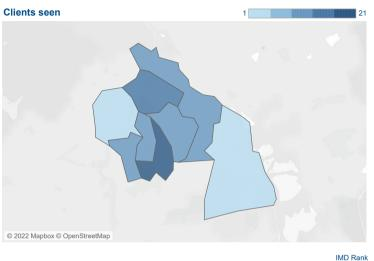
Top 5 benefit issues

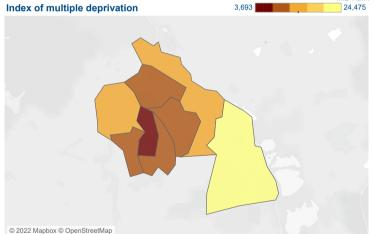
21 Personal independence payment	27
01 Initial claim	7
17 Attendance Allowance	7
19 Employment Support Allowance	7
03 Pension Credit	5
15 Disability Living Allowance	5

Top 5 debt issues

49 Debt Relief Order	
52 Breathing Space Moratorium	
04 Fuel debts	
99 Other Debt	
28 Guarantor loan debts	

Homelessness






The darker colours on the IMD map show higher levels of deprivation

Gender

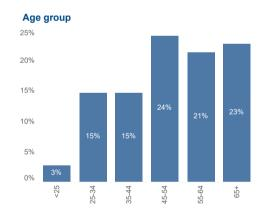


Ethnicity



Disabled or Long term health

61%	39%
DIS/LTH	Not



citizens advice