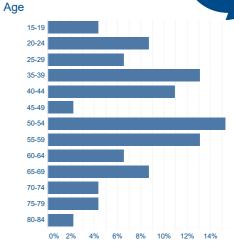
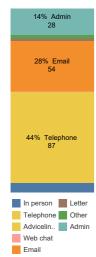
Citizens Advice in Fernhill Q3 2021-22

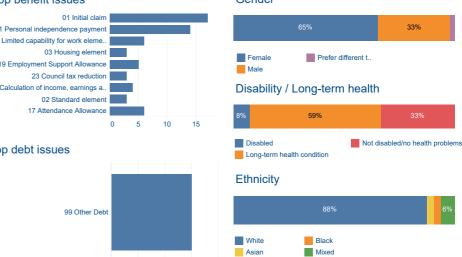
citizens advice

| Summary | | issues | | Age | | | |
|--------------------------|--------|--------------------------------------|--------|---------|--------|-----|----|
| | | | Issues | Clients | 15-19 | | |
| Clients | 51 | Benefits & tax credits | 37 | 16 | 20-24 | | |
| | | Benefits Universal Credit | 35 | 8 | | | |
| Quick client contacts | | Consumer goods & services | 1 | 1 | 25-29 | | |
| | | Debt | 4 | 4 | 35-39 | | |
| Issues | 132 | Education | 1 | 1 | 40-44 | | |
| | | Employment | 1 | 1 | | | |
| Activities | 196 | Financial services & capability | 8 | 5 | 45-49 | | |
| | | Health & community care | 2 | 1 | 50-54 | | |
| Cases | 36 | Housing | 18 | 8 | 55-59 | | |
| | | Immigration & asylum | 2 | 2 | 60-64 | | |
| Outcomes | | Legal | 8 | 7 | 60-64 | | |
| | | Other | 6 | 6 | 65-69 | | |
| | | Relationships & family | 2 | 1 | 70-74 | | |
| | | Tax | 1 | 1 | 75-79 | | |
| Income gain | £1,011 | Travel & transport | 1 | 1 | | | |
| | | Utilities & communications | 5 | 1 | 80-84 | | |
| | | Grand Total | 132 | | 0% | 2% | 4% |
| Channel | | Top benefit issues | | | Gender | | |
| (Client and third party) | | 01 Initial claim | | | | | |
| | | 21 Personal independence payment | | | | 65% | |
| 14% Admin | | 04 Limited capability for work eleme | | | | | |









Asian



The charity for your community